

INOVATOR IN ELECTRONICS

Note: This datasheet may be out of date.

Please download the latest datasheet of PRG21BC1R0MM1RA from the official website of Murata Manufacturing Co., Ltd.

http://www.murata.com/en/products/productdetail?partno=PRG21BC1R0MM1RA

PRG21BC1R0MM1RA












Applications

Unsuitable	Please be sure to read and comply with		
Applications	these "Precautions for use."		
Applications Specific Applications	these "Precautions for use." Consumer equipment,Industrial Equipment,Medical equipment [GHTF A/B] Please refer to Our Website and specifications, etc. for information about the performance, functions, quality, management, and safety required for the above applications, and use Products after confirming the performance and reliability of the actual		
	Product.		



Appearance & Shape





	_					
Part Number	Dimensions (mm)					
Pait Nullibei	L	W	Т	е	g	
PRG03_RL	0.60±0.05	0.30±0.05	0.30±0.05	0.10 to 0.20	-	
PRG15_RC	1.0±0.05	0.5±0.05	0.5±0.05	0.15 to 0.40	-	
PRG18_RB	1.6±0.15	0.8±0.15	0.8±0.15	0.1 to 0.6	-	
PRG21_RA	2.0±0.2	1.25±0.2	0.9±0.2	0.2 min.	0.5 min.	
PRG21_RK	2.0±0.2	1.25±0.2	1.25±0.2	0.2 min.	0.5 min.	



Packaging Information

Packaging	Specifications	Standard Packing Quantity
RA	180mm Embossed Tape	4000



Features

1. Rapid operation to protect the circuit in an overcurrent condition abnormality such as a short circuit.

By removing the overcurrent condition, these products automatically return to the initial condition and can be used repeatedly.

- 2. Suitable for countermeasure to short circuit test in safety standard
- 3. Stable resistance after operation due to ceramic PTC
- 4. Similar size (0603 size) is possible due to the large capacity for electric power.
- 5. Possible to use these products as current limiting resistors with overcurrent protection functions
- 6. SMD type is helpful for miniaturizing circuits because of its small size and light weight
- 7. UL/cULcertified product.(UL1434, File No. E137188)

1 of 3

Attention

1. This datasheet is downloaded from the website of Murata Manufacturing Co., Ltd. Therefore, it's specifications are subject to change or our products in it may be discontinued without advance notice. Please check with our sales representatives or product engineers before ordering.

2. This datasheet has only typical specifications because there is no space for detailed specifications.

Therefore, please review our product specifications or consult the approval sheet for product specifications before ordering





PRG21BC1R0MM1RA

Note: This datasheet may be out of date.

Please download the latest datasheet of PRG21BC1R0MM1RA from the official website of Murata Manufacturing Co., Ltd.

http://www.murata.com/en/products/productdetail?partno=PRG21BC1R0MM1RA



Specifications

Max. Voltage	12V		
Hold Current(25°C)	330mA		
Hold Current (2)	138mA		
Measure Condition of Hold Current (2)	(at +85°C)		
Trip Current(25°C)	740mA		
Trip Current(2)	880mA		
Measure Condition of Trip Current(2)	(at -20°C)		
Max. Current	10000mA		
Resistance (25°C)	1Ω		
Resistance Value Tolerance (at 25°C)	±20%		
Curie Point(typ.)	90℃		
Operating Temperature Range	-20°C to 85°C		
Size Code (in mm)	2.0x1.25mm		
Size Code (in inch)	0.8x0.5inch		
Shape	SMD		
Mass	0.009g		
MSL	1		

- Glossary of PTC thermistors
- Related documents (UL, RoHS, etc.)

2 of 3

Attention

1. This datasheet is downloaded from the website of Murata Manufacturing Co., Ltd. Therefore, it's specifications are subject to change or our products in it may be discontinued without advance notice. Please check with our sales representatives or product engineers before ordering.

 $2. This \ data{sheet has only typical specifications because there is no \ space for \ detailed \ specifications.}$

Therefore, please review our product specifications or consult the approval sheet for product specifications before ordering.

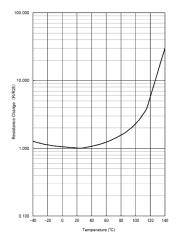


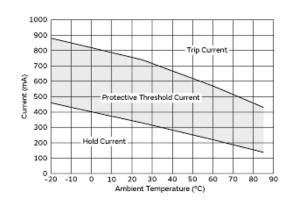
Note: This datasheet may be out of date. Please download the latest datasheet of PRG21BC1R0MM1RA from the official website of Murata Manufacturing Co., Ltd.

http://www.murata.com/en/products/productdetail?partno=PRG21BC1R0MM1RA

PRG21BC1R0MM1RA

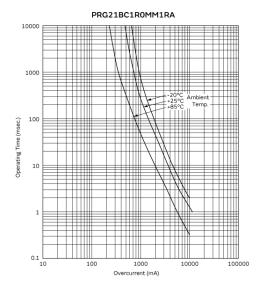






Protective Threshold Current Range

Resistance-Temperature Charac.



Operating Time (Typical Curve)

3 of 3

- 1. This datasheet is downloaded from the website of Murata Manufacturing Co., Ltd. Therefore, it's specifications are subject to change or our products in it may be discontinued without advance notice. Please check with our sales representatives or product engineers before ordering.
- 2. This datasheet has only typical specifications because there is no space for detailed specifications.
- Therefore, please review our product specifications or consult the approval sheet for product specifications before ordering.

