



Note: If you have not downloaded this document from our official website, please note that the information provided may not be the most current.

Please download the latest datasheet of PRG21BC2R2MM1RK from the official website of Murata

http://www.murata.com/en-gb/products/productdetail?partno=PRG21BC2R2MM1RF

PRG21BC2R2MM1RK












Applications

Unsuitable	Please be sure to read and comply with			
Applications	these "Precautions for use."			
Applications Specific Applications	these "Precautions for use." Consumer equipment,Industrial Equipment,Medical equipment [GHTF A/B] Please refer to Our Website and specifications, etc. for information about the performance, functions, quality, management, and safety required for			
	the above applications, and use Products after confirming the performance and reliability of the actual Product.			



Appearance & Shape





	_					
Part Number	Dimensions (mm)					
Part Number	L	W	Т	е	g	
PRG03_RL	0.60±0.05	0.30±0.05	0.30±0.05	0.10 to 0.20	-	
PRG15_RC	1.0±0.05	0.5±0.05	0.5±0.05	0.15 to 0.40	-	
PRG18_RB	1.6±0.15	0.8±0.15	0.8±0.15	0.1 to 0.6	-	
PRG21_RA	2.0±0.2	1.25±0.2	0.9±0.2	0.2 min.	0.5 min.	
PRG21_RK	2.0±0.2	1.25±0.2	1.25±0.2	0.2 min.	0.5 min.	



Packaging Information

Packaging	Specifications	Standard Packing Quantity
RK	180mm Embossed Tape 3000	



Features

1. Rapid operation to protect the circuit in an overcurrent condition abnormality such as a short circuit.

By removing the overcurrent condition, these products automatically return to the initial condition and can be used repeatedly.

- 2. Suitable for countermeasure to short circuit test in safety standard
- 3. Stable resistance after operation due to ceramic PTC
- 4. Similar size (0603 size) is possible due to the large capacity for electric power.
- 5. Possible to use these products as current limiting resistors with overcurrent protection functions
- 6. SMD type is helpful for miniaturizing circuits because of its small size and light weight
- 7. UL/cULcertified product.(UL1434, File No. E137188)

1 of 3

Attention

1. This datasheet is downloaded from the website of Murata Manufacturing Co., Ltd. Therefore, it's specifications are subject to change or our products in it may be discontinued without advance notice. Please check with our sales representatives or product engineers before ordering.

2. This datasheet has only typical specifications because there is no space for detailed specifications.

Therefore, please review our product specifications or consult the approval sheet for product specifications before ordering





Note: If you have not downloaded this document from our official website, please note that the information provided may not be the most current.

Please download the latest datasheet of PRG21BC2R2MM1RK from the official website of Murata

http://www.murata.com/op.gh/products/productdotail?partna=DDC21DC2D2MM1Dk

PRG21BC2R2MM1RK



Specifications

27V		
220mA		
95mA		
(at +85°C)		
500mA		
620mA		
(at -20°C)		
15000mA		
2.2Ω		
±20%		
90℃		
-20°C to 85°C		
2.0x1.25mm		
0.8x0.5inch		
SMD		
0.014g		
1		

- Glossary of PTC thermistors
- Related documents (UL, RoHS, etc.)

2 of 3

Attention

1. This datasheet is downloaded from the website of Murata Manufacturing Co., Ltd. Therefore, it's specifications are subject to change or our products in it may be discontinued without advance notice. Please check with our sales representatives or product engineers before ordering.

 $2. This \ data{sheet has only typical specifications because there is no \ space for \ detailed \ specifications.}$

Therefore, please review our product specifications or consult the approval sheet for product specifications before ordering.

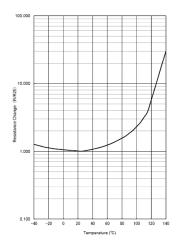


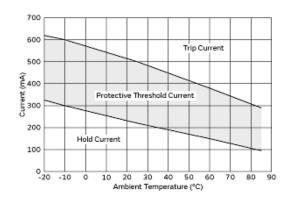
Note: If you have not downloaded this document from our official website, please note that the information provided may not be the most current. Please download the latest datasheet of PRG21BC2R2MM1RK from the official website of Murata

PRG21BC2R2MM1RK

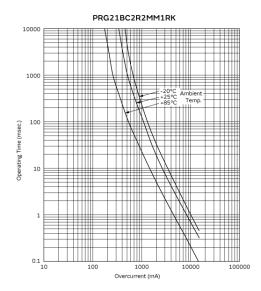


Product Data





Resistance-Temperature Charac.



Protective Threshold Current Range

Operating Time (Typical Curve)

3 of 3

- 1. This datasheet is downloaded from the website of Murata Manufacturing Co., Ltd. Therefore, it's specifications are subject to change or our products in it may be discontinued without advance notice. Please check with our sales representatives or product engineers before ordering.
- 2. This datasheet has only typical specifications because there is no space for detailed specifications.
- Therefore, please review our product specifications or consult the approval sheet for product specifications before ordering.

