

Note: This datasheet may be out of date. Please download the latest datasheet of NTPAD3R9LD6A0 from the official website of Murata Manufacturing Co., Ltd.

http://www.murata.com/en/products/productdetail?partno=NTPAD3R9LD6A0

## NTPAD3R9LD6A0









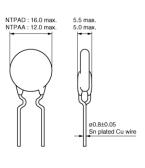
## **Applications**

Unsuitable	Please be sure to read and comply with
Applications	these "Precautions for use."
	Industrial Equipment
	Please refer to Our Website and
	specifications, etc. for information about
Specific	the performance, functions, quality,
Applications	management, and safety required for
Applications	the above applications, and use
	Products after confirming the
	performance and reliability of the actual
	Product.



## Appearance & Shape





(in mm)



Packaging	Specifications	Standard
		Packing
		Quantity
A0	Ammo Pack	400



### **Features**

- 1. Lead is not contained in the ceramic element, the terminations, the solder for inner connection and the coating resin.
- 2. Most suitable for power supplies of less than 100W
- 3. Excellent recovery characteristics due to resin coating with excellent heat characteristics

1 of 3

- 1. This datasheet is downloaded from the website of Murata Manufacturing Co., Ltd. Therefore, it's specifications are subject to change or our products in it may be discontinued without advance notice. Please check with our sales representatives or product engineers before ordering.
- 2. This datasheet has only typical specifications because there is no space for detailed specifications.

Therefore, please review our product specifications or consult the approval sheet for product specifications before ordering.





### Product Search Data Sheet

Note: This datasheet may be out of date.  ${\it Please download the latest datasheet of NTPAD3R9LD6A0 from the official website of Murata}$ Manufacturing Co., Ltd.

http://www.murata.com/en/products/productdetail?partno=NTPAD3R9LD6A0

# NTPAD3R9LD6A0



# **Specifications**

Resistance (25°C)	3.9Ω	
Resistance Value Tolerance	±15%	
(at 25°C)	15%	
Permissible Max. Current	3.3A	
(25°C)	3.5A	
Permissible Max. Current	2.9A	
(55°C)	2.9A	
Thermal Time Constant	65s	
Typical Dissipation Constant		
(25°C)	18.2mW/°C	
Permissible Electrolytic	0700 5	
Capacitor	2700µF	
Measure Condition of		
Permissible Electrolytic	at 100V	
Capacitor		
Operating Temperature	-20°C to 160°C	
Range	-20 € 10 100 €	
Lead Shape	Lead Wire type	
Shape	Lead	
Mass	2.05g	
MSL	N	

2 of 3

1. This datasheet is downloaded from the website of Murata Manufacturing Co., Ltd. Therefore, it's specifications are subject to change or our products in it may be discontinued without advance notice. Please check with our sales representatives or product engineers before ordering.

2. This datasheet has only typical specifications because there is no space for detailed specifications.

Therefore, please review our product specifications or consult the approval sheet for product specifications before ordering.



 ${\it Please download the latest datasheet of NTPAD3R9LD6A0 from the official website of Murata}$ Manufacturing Co., Ltd.

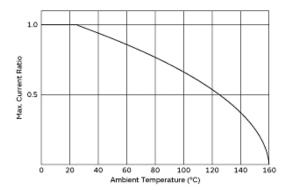
http://www.murata.com/en/products/productdetail?partno=NTPAD3R9LD6A0

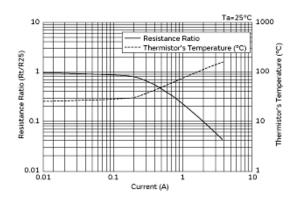
Note: This datasheet may be out of date.

# NTPAD3R9LD6A0

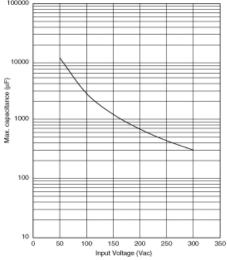


### **Product Data**





### Permissible Maximum Current Derating Curve



Permissible Electrolytic Capacitor

Current-R ratio(Rt/R25), Current-Temperature Characteristics

3 of 3

1. This datasheet is downloaded from the website of Murata Manufacturing Co., Ltd. Therefore, it's specifications are subject to change or our products in it may be discontinued without advance notice. Please check with our sales representatives or product engineers before ordering.

2. This datasheet has only typical specifications because there is no space for detailed specifications.

Therefore, please review our product specifications or consult the approval sheet for product specifications before ordering.

