

DFEG10040D-5R6M#



< List of part numbers with package codes > DFEG10040D-5R6M=P3

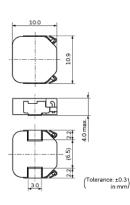


Applications

| Unsuitable | Please be sure to read and comply with | |
|--------------|--|--|
| Applications | these "Precautions for use." | |
| | Consumer equipment,Automotive | |
| | infotainment/comfort equipment, | |
| | Automotive powertrain/safety equipment, | |
| | Medical equipment [GHTF A/B/C] | |
| | except for implant & surgery & auto | |
| | injector,Industrial Equipment | |
| Specific | Please refer to Our Website and | |
| Applications | specifications, etc. for information about | |
| | the performance, functions, quality, | |
| | management, and safety required for | |
| | the above applications, and use | |
| | Products after confirming the | |
| | performance and reliability of the actual | |
| | Product. | |
| Recommended | | |
| Applications | Automotive powertrain/safety equipment | |

Appearance & Shape





Note: If you have not downloaded this document from our official website, please note that the information provided may not be the most current.

Please download the latest datasheet of DFEG10040D-5R6M# from the official website of Murata

http://www.murata.com/en/products/productdetail?partno=DFEG10040D-5R6M%23

"#"at the end indicates the package specification code.



Notices

Rated current (Isat) is specified when the decrease of the initial inductance value at 20%. Rated current (Itemp) is specified when temperature of the inductor is raised 40°C by DC current.



Standard Packaging Specifications Packing Quantity =P3 500 330Embossed Tape

| Mass (typ.) | | |
|-------------|---------|--|
| 1 piece | 2.1295g | |



Attention

1. This datasheet is downloaded from the website of Murata Manufacturing Co., Ltd. Therefore, it's specifications are subject to change or our products in it may be discontinued

without advance notice. Please check with our sales representatives or product engineers before ordering.

2. This datasheet has only typical specifications because there is no space for detailed specifications.

Therefore, please review our product specifications or consult the approval sheet for product specifications before ordering





Note: If you have not downloaded this document from our official website, please note that the information provided may not be the most current.

Please download the latest datasheet of DFEG10040D-5R6M# from the official website of Murata

http://www.murata.com/en/products/productdetail?partno=DFEG10040D-5R6M%23

DFEG10040D-5R6M#

"#"at the end indicates the package specification code.



Specifications

| L size | 10.9±0.3mm |
|---|------------------------|
| W size | 10.0±0.3mm |
| T size | 4.0mm |
| Size code inch (mm) | 4339 (109100) |
| Inductance | 5.6µH±20% |
| Inductance Test Frequency | 0.1MHz |
| Rated current (Isat) (Based on Inductance change) | 6900mA |
| Rated current (Itemp) (Based on Temperature rise) | 8000mA |
| Max. of DC resistance | 0.018Ω |
| Operating Temperature Range (Self-temperature rise is included) | -40℃ to 125℃ |
| Class of magnetic shield | Shielded (Metal Alloy) |
| Absolute maximum voltage | 50Vdc |
| Brand | Murata |
| Series | DFEG10040D |

2 of 4

Attention

1. This datasheet is downloaded from the website of Murata Manufacturing Co., Ltd. Therefore, it's specifications are subject to change or our products in it may be discontinued

without advance notice. Please check with our sales representatives or product engineers before ordering.

2. This datasheet has only typical specifications because there is no space for detailed specifications.

Therefore, please review our product specifications or consult the approval sheet for product specifications before ordering.



Note: If you have not downloaded this document from our official website, please note that the information provided may not be the most current.

Please download the latest datasheet of DFEG10040D-5R6M# from the official website of Murata

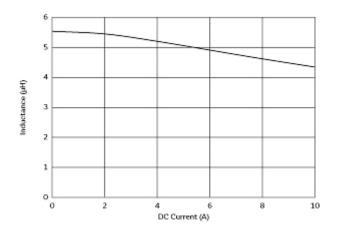
http://www.murata.com/en/products/productdetail?partno=DFEG10040D-5R6M%23

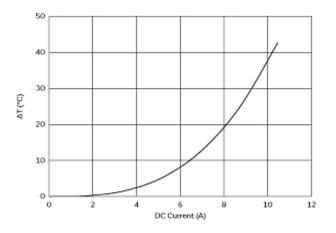
"#"at the end indicates the package specification code.



DFEG10040D-5R6M#







Impedance - Current Characteristics

Temperature Increase Characteristic

Attention

1. This datasheet is downloaded from the website of Murata Manufacturing Co., Ltd. Therefore, it's specifications are subject to change or our products in it may be discontinued

without advance notice. Please check with our sales representatives or product engineers before ordering.

2. This datasheet has only typical specifications because there is no space for detailed specifications.

Therefore, please review our product specifications or consult the approval sheet for product specifications before ordering.



3 of 4





Note: If you have not downloaded this document from our official website, please note that the information provided may not be the most current.

Please download the latest datasheet of DFEG10040D-5R6M# from the official website of Murata

http://www.murata.com/en/products/productdetail?partno=DFEG10040D-5R6M%23

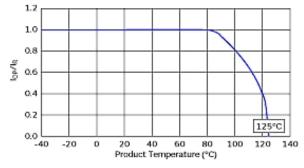
"#"at the end indicates the package specification code.

DFEG10040D-5R6M#

Notice For General

Max. current (DC, AC) as function of product temperature (derating curve).

Derating of Rated Current



4 of 4

Attention

1. This datasheet is downloaded from the website of Murata Manufacturing Co., Ltd. Therefore, it's specifications are subject to change or our products in it may be discontinued

without advance notice. Please check with our sales representatives or product engineers before ordering.

2. This datasheet has only typical specifications because there is no space for detailed specifications.

Therefore, please review our product specifications or consult the approval sheet for product specifications before ordering.

