

LQW03AW1N7C00#

Note: This datasheet may be out of date.

Please download the latest datasheet of LQW03AW1N7C00# from the official website of Murata Manufacturing Co., Ltd.

http://www.murata.com/en/products/productdetail?partno=LQW03AW1N7C00%23

"#"at the end indicates the package specification code.

Suitable for mounting of a narrow space in antenna matching circuits











< List of part numbers with package codes > LQW03AW1N7C00D



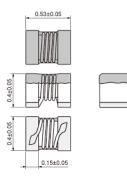
Applications

Unsuitable	Please be sure to read and comply with
Applications	these "Precautions for use."
	Consumer equipment, Medical
	equipment [GHTF A/B/C] except for
	implant & surgery & auto injector,
	Industrial equipment except for
	transportation & facility & energy
	equipment
Specific	Please refer to Our Website and
Applications	specifications, etc. for information about
	the performance, functions, quality,
	management, and safety required for
	the above applications, and use
	Products after confirming the
	performance and reliability of the actual
	Product.
Recommended	Canalimar aguinment
Applications	Consumer equipment



Appearance & Shape





(in mn



References

	Specifications	Standard
Packaging		Packing
		Quantity
D	180mm Paper Tape	10000

Mass (typ.)		
1	piece	0.23mg

1 of 3

Attention

1. This datasheet is downloaded from the website of Murata Manufacturing Co., Ltd. Therefore, it's specifications are subject to change or our products in it may be discontinued without advance notice. Please check with our sales representatives or product engineers before ordering.

2. This datasheet has only typical specifications because there is no space for detailed specifications.

Therefore, please review our product specifications or consult the approval sheet for product specifications before ordering.





LQW03AW1N7C00#

Note: This datasheet may be out of date.

Please download the latest datasheet of LQW03AW1N7C00# from the official website of Murata Manufacturing Co., Ltd.

http://www.murata.com/en/products/productdetail?partno=LQW03AW1N7C00%23

"#"at the end indicates the package specification code.



Specifications

L size	0.53±0.05mm
W size	0.4±0.05mm
T size	0.4±0.05mm
Size code inch (mm)	0201 (0603)
Inductance	1.7nH±0.2nH
Inductance Test Frequency	250MHz
Rated current (Itemp) (Based on Temperature rise)	600mA
Max. of DC resistance	0.07Ω
Operating Temperature Range (Self-temperature rise is included)	-55°C to 125°C
Class of magnetic shield	Non-Shielded
Q(min.)	41(Typ.)
Q Test Frequency	900MHz
Self resonance frequency (min.)	19GHz
Brand	Murata
Series	LQW03AW_00

2 of 3

Attention

1. This datasheet is downloaded from the website of Murata Manufacturing Co., Ltd. Therefore, it's specifications are subject to change or our products in it may be discontinued without advance notice. Please check with our sales representatives or product engineers before ordering.

2. This datasheet has only typical specifications because there is no space for detailed specifications.

Therefore, please review our product specifications or consult the approval sheet for product specifications before ordering.



LQW03AW1N7C00#

Note: This datasheet may be out of date.

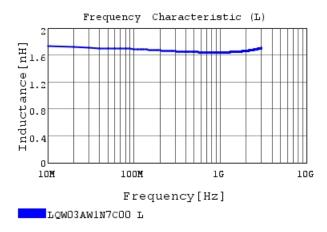
Please download the latest datasheet of LQW03AW1N7C00# from the official website of Murata Manufacturing Co., Ltd.

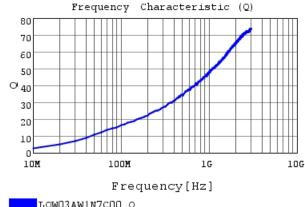
"#"at the end indicates the package specification code.



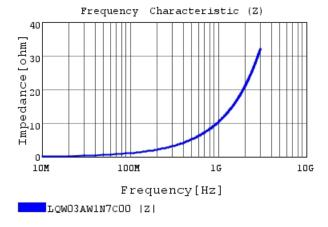
Characteristic Data

The charts below may show another part number which shares its characteristics.





LQWO3AW1N7COO Q



3 of 3

1. This datasheet is downloaded from the website of Murata Manufacturing Co., Ltd. Therefore, it's specifications are subject to change or our products in it may be discontinued without advance notice. Please check with our sales representatives or product engineers before ordering.

2. This datasheet has only typical specifications because there is no space for detailed specifications.

Therefore, please review our product specifications or consult the approval sheet for product specifications before ordering.

