

Product Search Data Sheet

NTPAA2R2LD6A0

Note: If you have not downloaded this document from our official website, please note that the information provided may not be the most current.

Please download the latest datasheet of NTPAA2R2LD6A0 from the official website of Murata

http://www.murata.com/en-sg/products/productdetail?partno=NTPAA2R2LD6A0

Discontinued RoHS REACH

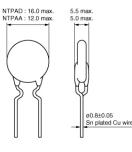
Applications

Unsuitable	Please be sure to read and comply with
Applications	these "Precautions for use."
Specific Applications	Industrial Equipment
	Please refer to Our Website and
	specifications, etc. for information about
	the performance, functions, quality,
	management, and safety required for
	the above applications, and use
	Products after confirming the
	performance and reliability of the actual
	Product.



Appearance & Shape

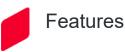




(in mm)

Packaging Information

Packaging	Specifications	Standard Packing Quantity
A0	Ammo Pack	750



1. Lead is not contained in the ceramic element, the terminations, the solder for inner connection and the coating resin.

2. Most suitable for power supplies of less than 100W

3. Excellent recovery characteristics due to resin coating with excellent heat characteristics

1 of 3

Attention

1. This datasheet is downloaded from the website of Murata Manufacturing Co., Ltd. Therefore, it's specifications are subject to change or our products in it may be discontinued

without advance notice. Please check with our sales representatives or product engineers before ordering.

2. This datasheet has only typical specifications because there is no space for detailed specifications.

Therefore, please review our product specifications or consult the approval sheet for product specifications before ordering.





NTPAA2R2LD6A0

Note: If you have not downloaded this document from our official website, please note that the information provided may not be the most current.

Please download the latest datasheet of NTPAA2R2LD6A0 from the official website of Murata

http://www.murata.com/en-sg/products/productdetail?partno=NTPAA2R2LD6A0



Resistance (25°C) 2.2Ω Resistance Value Tolerance ±15% (at 25°C) Permissible Max. Current 3.7A (25°C) Permissible Max. Current 3.2A (55°C) Thermal Time Constant 70s Typical Dissipation Constant 13.5mW/°C (25°C) Permissible Electrolytic 1400µF Capacitor Measure Condition of Permissible Electrolytic at 100V Capacitor Operating Temperature -20°C to 160°C Range Lead Shape Lead Wire type Shape Lead Mass 1.23g MSL Ν

2 of 3

Attention

1. This datasheet is downloaded from the website of Murata Manufacturing Co., Ltd. Therefore, it's specifications are subject to change or our products in it may be discontinued

without advance notice. Please check with our sales representatives or product engineers before ordering.

2. This datasheet has only typical specifications because there is no space for detailed specifications.

Therefore, please review our product specifications or consult the approval sheet for product specifications before ordering.

Product Search Data Sheet



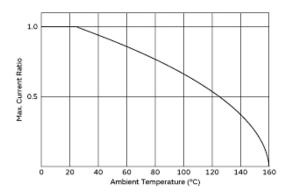
NTPAA2R2LD6A0

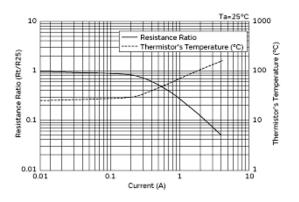
Note: If you have not downloaded this document from our official website, please note that the information provided may not be the most current.

 $\label{eq:please} Please \ \text{download} \ the \ latest \ data sheet \ of \ NTPAA2R2LD6A0 \ from \ the \ official \ website \ of \ Murata$

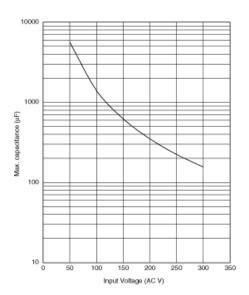
http://www.murata.com/en-sg/products/productdetail?partno=NTPAA2R2LD6A0

Product Data





Permissible Maximum Current Derating Curve



Permissible Electrolytic Capacitor

Current-R ratio(Rt/R25), Current-Temperature Characteristics

3 of 3

Attention

1. This datasheet is downloaded from the website of Murata Manufacturing Co., Ltd. Therefore, it's specifications are subject to change or our products in it may be discontinued

without advance notice. Please check with our sales representatives or product engineers before ordering.

2. This datasheet has only typical specifications because there is no space for detailed specifications.

Therefore, please review our product specifications or consult the approval sheet for product specifications before ordering.

