

Note: This datasheet may be out of date.

Please download the latest datasheet of NFZ32SW301HN10# from the official website of Murata Manufacturing Co., Ltd.

http://www.murata.com/en-us/products/productdetail?partno=NE732SW301HN10%23

"#"at the end indicates the package specification code.







< List of part numbers with package codes > NFZ32SW301HN10K NFZ32SW301HN10L



Applications

| In |
|--|
| Please be sure to read and comply with |
| these "Precautions for use." |
| Consumer equipment,Medical |
| equipment [GHTF A/B/C] except for |
| implant & surgery & auto injector, |
| Industrial equipment except for |
| transportation & facility & energy |
| equipment |
| Please refer to Our Website and |
| specifications, etc. for information about |
| the performance, functions, quality, |
| management, and safety required for |
| the above applications, and use |
| Products after confirming the |
| performance and reliability of the actual |
| Product. |
| 0 |
| Consumer equipment |
| |



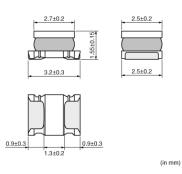
Packaging Information

| | | | Standard |
|--|-----------|---------------------|----------|
| | Packaging | Specifications | Packing |
| | | | Quantity |
| | К | 330mm Embossed Tape | 7500 |
| | L | 180mm Embossed Tape | 2000 |



Appearance & Shape





1 of 4

Attention

1. This datasheet is downloaded from the website of Murata Manufacturing Co., Ltd. Therefore, it's specifications are subject to change or our products in it may be discontinued without advance notice. Please check with our sales representatives or product engineers before ordering.

2. This datasheet has only typical specifications because there is no space for detailed specifications.

Therefore, please review our product specifications or consult the approval sheet for product specifications before ordering.





Note: This datasheet may be out of date.

Please download the latest datasheet of NFZ32SW301HN10# from the official website of Murata Manufacturing Co., Ltd.

http://www.murata.com/en-us/products/productdetail?partno=NFZ32SW301HN10%23

"#"at the end indicates the package specification code.



Features

according to the model or set.

1.The NFZ series is an impedance component designed for the radiation noise ranges from 30 to 150MHz. With high impedance generated in small package, this product can suppress noise element connecting to noise conduction route in series.

Moreover, with wide line up corresponding to various frequency range, optimum product can be selected

- 2. The nickel barrier structure of the external electrodes provides excellent solder heat resistance.
- 3. NFZ series low DC Resistance.Large Current in a small. The Rated Current is the maximum 2.9A.

2 of 4

Attention

1. This datasheet is downloaded from the website of Murata Manufacturing Co., Ltd. Therefore, it's specifications are subject to change or our products in it may be discontinued without advance notice. Please check with our sales representatives or product engineers before ordering.

2. This datasheet has only typical specifications because there is no space for detailed specifications.

Therefore, please review our product specifications or consult the approval sheet for product specifications before ordering





Note: This datasheet may be out of date.

Please download the latest datasheet of NFZ32SW301HN10# from the official website of Murata Manufacturing Co., Ltd.

http://www.murata.com/en-us/products/productdetail?partno=NFZ32SW301HN10%23

"#"at the end indicates the package specification code.



Specifications

| Shape | SMD |
|---|----------------|
| Size Code (in inch) | 1210 |
| Length | 3.2mm |
| Length | 5.211111 |
| Length Tolerance | ±0.3mm |
| Width | 2.5mm |
| Width Tolerance | ±0.2mm |
| Thickness | 1.55mm |
| Thickness Tolerance | ±0.15mm |
| Operating Temperature Range | -40°C to 85°C |
| Operating Temperature Range (Self-temperature rise is included) | -40°C to 125°C |
| Mass(typ.) | 0.044g |
| Number of Circuit | 1 |
| Rated Current (at 85°C) | 2.55A |
| DC Resistance(max.) | 0.036Ω |
| DC Resistance | 0.030Ω±20% |
| Impedance (at 1MHz) | 3.2Ω |
| Impedance (at 1MHz) Tolerance | ±30% |
| Impedance (at 100MHz) | 300Ω |
| Impedance (at 100MHz) Tolerance | (Тур.) |
| Size Code (in mm) | 3225 |

3 of 4

Attention

Therefore, please review our product specifications or consult the approval sheet for product specifications before ordering.



^{1.}This datasheet is downloaded from the website of Murata Manufacturing Co., Ltd. Therefore, it's specifications are subject to change or our products in it may be discontinued without advance notice. Please check with our sales representatives or product engineers before ordering.

 $^{2.} This \ data{sheet has only typical specifications because there is no \ space for \ detailed \ specifications.}$



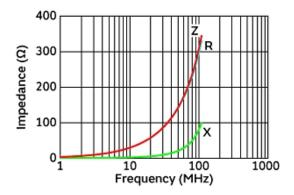
Note: This datasheet may be out of date.

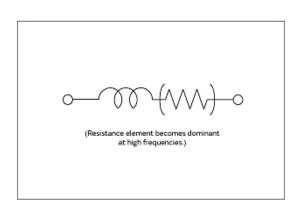
Please download the latest datasheet of NFZ32SW301HN10# from the official website of Murata Manufacturing Co., Ltd.

http://www.murata.com/en-us/products/productdetail?partno=NFZ32SW301HN10%23

"#"at the end indicates the package specification code.







Impedance-Frequency Characteristics

Equivalent Circuit

4 of 4

Attention

1. This datasheet is downloaded from the website of Murata Manufacturing Co., Ltd. Therefore, it's specifications are subject to change or our products in it may be discontinued without advance notice. Please check with our sales representatives or product engineers before ordering.

2. This datasheet has only typical specifications because there is no space for detailed specifications.

Therefore, please review our product specifications or consult the approval sheet for product specifications before ordering.

