

# NFP0QHB542HS2#

Note: This datasheet may be out of date.

Please download the latest datasheet of NFP0QHB542HS2# from the official website of Murata Manufacturing Co., Ltd.

http://www.murata.com/en-us/products/productdetail?partno=NFP0QHB542HS2%2

"#"at the end indicates the package specification code.







< List of part numbers with package codes > NFP0QHB542HS2B NFP0QHB542HS2D



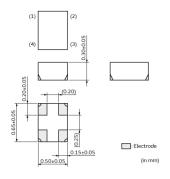
### **Applications**

Unsuitable	Please be sure to read and comply with	
Applications	these "Precautions for use."	
	Consumer equipment,Medical	
	equipment [GHTF A/B/C] except for	
	implant & surgery & auto injector,	
	Industrial equipment except for	
	transportation & facility & energy	
	equipment	
Specific	Please refer to Our Website and	
Applications	specifications, etc. for information about	
	the performance, functions, quality,	
	management, and safety required for	
	the above applications, and use	
	Products after confirming the	
	performance and reliability of the actual	
	Product.	
Recommended	Consumer equipment	
Applications		



## Appearance & Shape







## Packaging Information

		Standard
Packaging	Specifications	Packing
		Quantity
В	Bulk(Bag)	500
D	180mm Paper Tape	15000



### **Features**

1. Small size and tight dimensional tolerance

Size: 0.65x0.50x0.30mm Tolerance: +-0.05mm

- 2. Common mode noise suppression effect (The effect become maximum at 2.4GHz, 3.7GHz and 5.4GHz)
- 3. Prevents signal damaging in high speed differential lines.
- 4. Designed to match line impedance.

### ■Application

High speed differential signal lines. HDMI,DVI,DisplayPort,USB3.0 etc.

- 1. Note PCs
- 2. Cellular phones
- 3. Digital Still Cameras, Digital Video Cameras

1 of 3

#### Attention

1. This datasheet is downloaded from the website of Murata Manufacturing Co., Ltd. Therefore, it's specifications are subject to change or our products in it may be discontinued without advance notice. Please check with our sales representatives or product engineers before ordering.

2. This datasheet has only typical specifications because there is no space for detailed specifications.

Therefore, please review our product specifications or consult the approval sheet for product specifications before ordering





## NFP0QHB542HS2#

Note: This datasheet may be out of date.

Please download the latest datasheet of NFP0QHB542HS2# from the official website of Murata Manufacturing Co., Ltd.

http://www.murata.com/en-us/products/productdetail?partno=NFP0QHB542HS2%2

"#"at the end indicates the package specification code.



## **Specifications**

Shape	SMD	
Size Code (in mm)	0605	
,		
Size Code (in inch)	025020	
Length	0.65mm	
Length Tolerance	±0.05mm	
Width	0.5mm	
Width Tolerance	±0.05mm	
Thickness	0.3mm	
Thickness Tolerance	±0.05mm	
Common Mode Insertion Loss Characteristic	30dB Typ.(5.0GHz), 40dB Typ. (5.4GHz), 25dB Typ.(6.0GHz)	
Rated Current	100mA	
Derating of Rated Current	No	
Rated Voltage	5Vdc	
Withstanding Voltage	12.5Vdc	
DC Resistance(max.)	1.95Ω	
DC Resistance	1.5Ω±30%	
Insulation Resistance(min.)	100ΜΩ	
Cut-off Frequency	10GHz (Typ.)	
Operating Temperature Range	-40℃ to 85℃	
Mass(typ.)	0.4mg	
Number of Circuit	1	
Operating Temperature Range(Self-temperature rise is included)	No	
Brand	Murata	

2 of 3

#### Attention

1.This datasheet is downloaded from the website of Murata Manufacturing Co., Ltd. Therefore, it's specifications are subject to change or our products in it may be discontinued without advance notice. Please check with our sales representatives or product engineers before ordering.

2. This datasheet has only typical specifications because there is no space for detailed specifications.

Therefore, please review our product specifications or consult the approval sheet for product specifications before ordering.




# NFP0QHB542HS2#

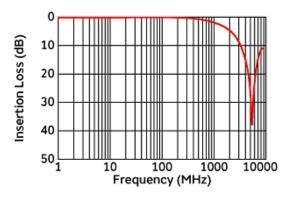
Note: This datasheet may be out of date.

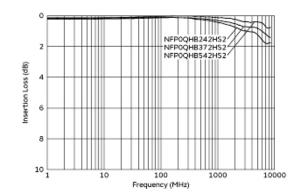
Please download the latest datasheet of NFP0QHB542HS2# from the official website of Murata Manufacturing Co., Ltd.

http://www.murata.com/en-us/products/productdetail?partno=NFP0QHB542HS2%2

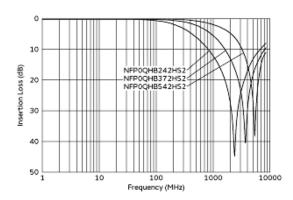
"#"at the end indicates the package specification code.







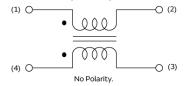
Common Mode Insertion Loss Characteristic (Typical Value)



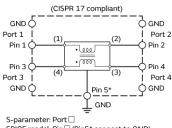
Common Mode Insertion Loss Characteristic (Main Items)(Typical Value)

Differential Mode Transmission Characteristics (Typical Value)

### ■ Equivalent Circuit (Note 1)



Note1: The Port/Pin No. of the Simulation Model provided by our company is as follows.



SPICE model: Pin ☐ (Pin5\* connect to GND)

**Equivalent Circuit** 

3 of 3

### Attention

1. This datasheet is downloaded from the website of Murata Manufacturing Co., Ltd. Therefore, it's specifications are subject to change or our products in it may be discontinued without advance notice. Please check with our sales representatives or product engineers before ordering.

2. This datasheet has only typical specifications because there is no space for detailed specifications.

Therefore, please review our product specifications or consult the approval sheet for product specifications before ordering

