Note: This datasheet may be out of date.

Please download the latest datasheet of PTGL07AS3R3K3B51B0 from the official website of Murata Manufacturing Co., Ltd.

http://www.murata.com/en/products/productdetail?partno=PTGL07AS3R3K3B51B0

### PTGL07AS3R3K3B51B0









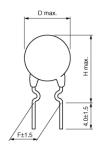
### **Applications**

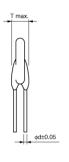
| Unsuitable               | Please be sure to read and comply with     |  |
|--------------------------|--|--|
| Applications             | these "Precautions for use."               |  |
| Specific<br>Applications | Industrial Equipment                       |  |
|                          | Please refer to Our Website and            |  |
|                          | specifications, etc. for information about |  |
|                          | the performance, functions, quality,       |  |
|                          | management, and safety required for        |  |
|                          | the above applications, and use            |  |
|                          | Products after confirming the              |  |
|                          | performance and reliability of the actual  |  |
|                          | Product.                                   |  |



### Appearance & Shape







(in mm)

# Packaging Information

| Packaging | Specifications | Standard<br>Packing<br>Quantity |
|-----------|----------------|---------------------------------|
| B0        | Bulk(Bag)      | 500                             |



#### **Features**

- 1. Small fluctuation in the circuit due to resistance tolerance +/-10%
- 2. Narrow current range (less than twice) between operating and non-operating current at -10 to 60 degrees C.
- 3. Quick operating time due to small size compared with conventional products.
- 4. Best suited to meet the requirements for power supplies and motor protection. Error-free operations are assured by rush current.
- 5. Circuit is protected until current is turned off.
- 6. Restores the original low resistance value automatically once the overload is removed.
- 7. Non-contact design leads to long life and no noise.

  Durable and strong against mechanical vibration and shock because it is a solid element.

1 of 3

#### Attention

1. This datasheet is downloaded from the website of Murata Manufacturing Co., Ltd. Therefore, it's specifications are subject to change or our products in it may be discontinued without advance notice. Please check with our sales representatives or product engineers before ordering.

2. This datasheet has only typical specifications because there is no space for detailed specifications.

Therefore, please review our product specifications or consult the approval sheet for product specifications before ordering



#### Note: This datasheet may be out of date.

Please download the latest datasheet of PTGL07AS3R3K3B51B0 from the official website of Murata Manufacturing Co., Ltd.

http://www.murata.com/en/products/productdetail?partno=PTGL07AS3R3K3B51B0

# PTGL07AS3R3K3B51B0



# **Specifications**

| Max. Voltage                             | 51V           |
|--|---------------|
| Hold Current(25°C)                       | 389mA         |
| Hold Current (2)                         | 307mA         |
| Measure Condition of Hold<br>Current (2) | (at +60°C)    |
| Trip Current(25°C)                       | 517mA         |
| Trip Current(2)                          | 606mA         |
| Measure Condition of Trip<br>Current(2)  | (at -10°C)    |
| Max. Current                             | 3A            |
| Resistance (25°C)                        | 3.3Ω          |
| Resistance Value Tolerance<br>(at 25°C)  | ±10%          |
| Curie Point(typ.)                        | 130℃          |
| Power Consumption(typ)                   | 1.7W          |
| Operating Temperature<br>Range           | -30°C to 85°C |
| D- Outer Dimension                       | 7.3mm         |
| Thickness                                | 3.5mm         |
| H- Height                                | 12.3mm        |
| F- Lead Space                            | 5mm           |
| d- Lead Diameter                         | 0.6mm         |
| Shape                                    | Lead          |
| Mass                                     | 0.27g         |
| MSL                                      | N             |

2 of 3

#### Attention

1.This datasheet is downloaded from the website of Murata Manufacturing Co., Ltd. Therefore, it's specifications are subject to change or our products in it may be discontinued without advance notice. Please check with our sales representatives or product engineers before ordering.

2. This datasheet has only typical specifications because there is no space for detailed specifications.

Therefore, please review our product specifications or consult the approval sheet for product specifications before ordering.



Note: This datasheet may be out of date.

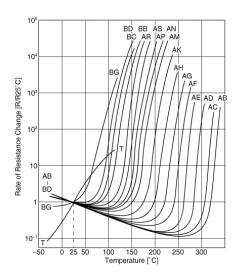
Please download the latest datasheet of PTGL07AS3R3K3B51B0 from the official website of Murata Manufacturing Co., Ltd.

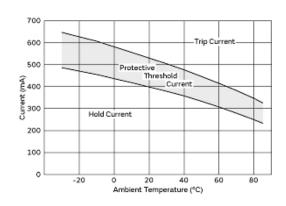
http://www.murata.com/en/products/productdetail?partno=PTGL07AS3R3K3B51B0

# PTGL07AS3R3K3B51B0

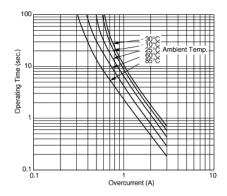


### **Product Data**





#### Resistance-Temperature Charac.



#### Protective Threshold Current Range

Operating Time (Typical Curve)

3 of 3

#### Attention

- 1. This datasheet is downloaded from the website of Murata Manufacturing Co., Ltd. Therefore, it's specifications are subject to change or our products in it may be discontinued without advance notice. Please check with our sales representatives or product engineers before ordering.
- $2. This \ data{sheet has only typical specifications because there is no \ space for \ detailed \ specifications.}$
- Therefore, please review our product specifications or consult the approval sheet for product specifications before ordering.

